

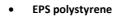
PRODUCT DATA SHEET – FIXPLUG-8



Section 1. PRODUCT DESCRIPTION

HAMMER DRIVEN FASTENER WITH PLASTIC PIN AND TELESCOPIC DESIGN SUPPORT WASHER – FIXPLUG-8

Hammer driven fastener with plastic pin and telescopic design support washer FIXPLUG-8 is made from polyethylene, and the pin from glass fibre-reinforced polyamide which improves its strength. The applied telescopic solution allows for problem-free facing of the support washer and polystyrene surface by its shallow recess. Fastener FIXPLUG-8 should be used to transfer loads of wind suction forces

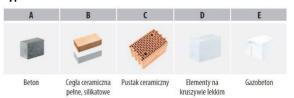


for:

XPS polystyrene

Types of substrates on which fastener FIXPLUG-8 can be installed according to ETAG 01

and applied as an additional mechanical fixing for the whole system, recommended



Fasteners hold European Technical Assessment: ETA-15/0373



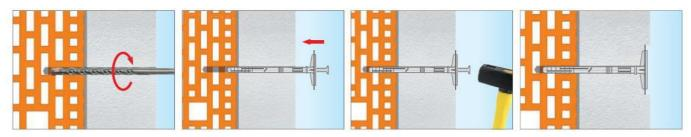


Section 2. METHOD OF INSTALLATION

- 1. Before installation identify the substrate and select suitable fasteners
- 2. Select adequate length of the fastener so that expansion zone is in the construction material of the wall
- Minimum length of the fastener is: L_d=t_{fix}+t_{tol}+h_{eff}, where: t_{fix} thickness of insulation material to be fixed, t_{tol} thickness of subcrusts (adhesive + existing plaster), h_{eff} depth of fastener anchorage in the substrate (given in the sheet and in Technical Approval)
- 4. Before installation prepare the substrate as recommended by ETICS manufacturer
- 5. Fix thermal insulation panels correctly using an adhesive
- 6. Diameter of drilled holes should match diameter of the fasteners used
- 7. Drilled holes in substrates of solid materials should be deeper by min. 10 mm compared to the fastener anchorage depth
- 8. Clean the holes drilled in solid materials of drillings with a back and forth motion of the drill at a reduced speed, repeating it four times
- 9. Drill the holes in substrates of hollowed bricks and aerated concrete without impact as this will cause breakage of inner walls of the substrate and reduce pull-out resistance of fasteners
- 10. Number of fasteners per 1m² should be defined in thermal insulation design. Recommended number of fasteners: FOR POLYSTYRENE:
 - up to the height of 15m from the ground, as minimum use 6pcs/m² in the middle area of a wall and 8pcs/m² in a corner area
 - above 15m from the ground, as minimum use 8pcs/m² in the middle area of a wall and 10pcs/m² in a corner area

Recommendation shall not replace thermal insulation design!!

- 11. Fix the fasteners so that the installation spot matches the area where adhesive is placed on a thermal insulation panel
- 12. Embed the fastener body so that the fastener washer is faced with thermal insulation material



KLIMAS Sp. z o.o. ul. W. Witosa 135/137 Kuźnica Kiedrzyńska 42-233 Mykanów

tel. +48 34 377 71 00, fax. +48 34 328 01 73 Hotline: 801 477 477, www.wkret-met.com.pl



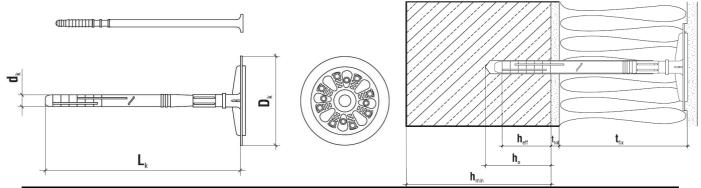
PRODUCT DATA SHEET – FIXPLUG-8

Section 3. TECHNICAL DATA

TECHNICAL PARAMETERS							
Parameter	Unit	Value					
Plug diameter	d _k [mm]	8					
Plate diameter	D _k [mm]	60					
Anchorage depth	h _{eff} [mm]	40					
Drilled hole depth	h ₀ [mm]	50					
Spot thermal conductivity	χ [W/K]	0.000					
Plate stiffness	S [kN/mm]	0.60					
Use categories	[-]	ABCDE					
Plug material	[-]	PE					
Pin material	[-]	PA + GF					
European Technical Assessment	[-]	ETA-15/0373					

STRENGTH PARAMETERS					
Substrate category	Substrate type	Density [kg/dm³]	Characteristic pull-out resistance [kN]		
Α	Concrete C12/15	≥ 2.25	0.60		
А	Concrete C16/20 – C50/60	≥ 2.30	0.90		
В	Solid clay brick	≥ 2.00	0.90		
В	Calcium silica solid brick	≥ 2.00	0.90		
С	Calcium silicate hollow blocks	≥ 1.60	0.60		
С	Perforated brick	≥ 1.20	0.40		
С	Lightweight concrete hollow blocks	≥ 0.80	0.75		
D	Lightweight concrete blocks	≥ 1.05	0.60		
E	Autoclaved aerated concrete AAC2	≥ 0.35	0.50		
E	Autoclaved aerated concrete AAC7	≥ 0.65	0.75		

Partial safety factor γ_M =2 in absence of regulations



SELECTION TABLE						
Product code	Fastener diameter and length (d _k x L _k)	Insulation materia	Number of			
		New buildings $(t_{tol}$ adhesive layer of 10mm)	Old buildings (t _{tol} adhesive layer of 10mm + 20mm of old plaster)	pieces in a box		
FIXPLUG-08110	8x110	60	40	200		
FIXPLUG-08130	8x130	80	60	200		
FIXPLUG-08150	8x150	100	80	200		
FIXPLUG-08170	8x170	120	100	200		
FIXPLUG-08190	8x190	140	120	200		
FIXPLUG-08210	8x210	160	140	100		

Section 4. REMARKS

- All previous versions of this Product Data Sheet shall cease to be valid 1.
- Data given in this Product Data Sheet is in accordance with current knowledge and published in good faith. KLIMAS Sp. z o.o. is not responsible for correctness and quality of the fixing if recommendations regarding method of use and installation are not followed.